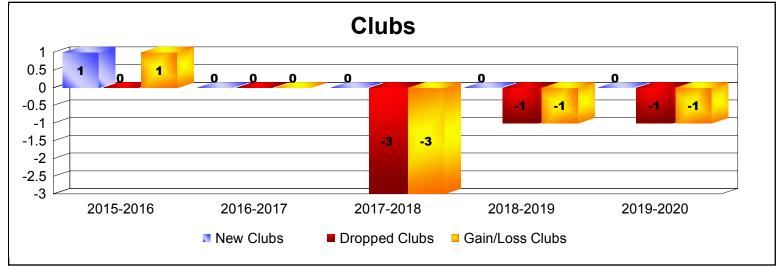
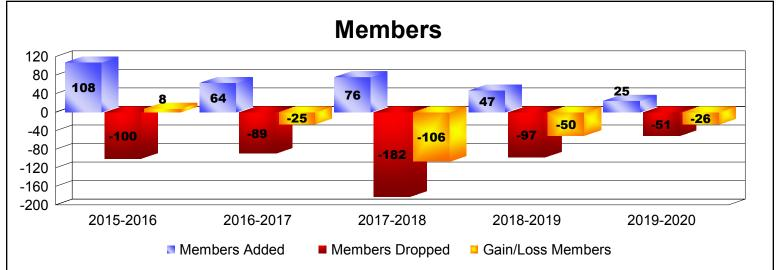
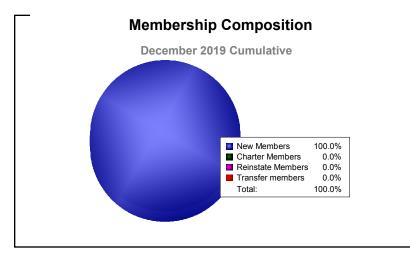
District 1 G

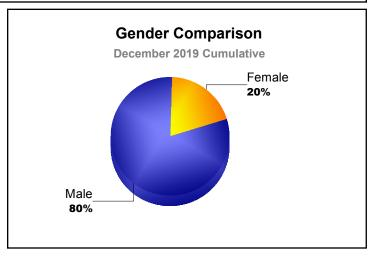
As of December 2019 Cumulative

Year	New Clubs	Dropped Clubs	Gain/ Loss Clubs	New Members	Charter Members	Reinstate Members	Transfer Members	Total Member Added	Total Members Dropped	Gain/ Loss Members
2015-2016	1	0	1	76	28	1	3	108	-100	8
2016-2017	0	0	0	60	0	1	3	64	-89	-25
2017-2018	0	-3	-3	71	1	1	3	76	-182	-106
2018-2019	0	-1	-1	46	0	1	0	47	-97	-50
2019-2020	0	-1	-1	25	0	0	0	25	-51	-26
Average	0	-1	-1	56	6	1	2	64	-104	-40









MBR0065 Page 1 of 1 1/6/2020 4:31:10AM